

fairwayFurniture @fairwayfurniture www.fairwayfurniture.co.uk

ADJUST-A-BED
















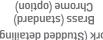
Repton

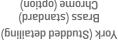


Hatton





































Rydale

Whitby (Buttoned)






















HEADBOARDS





All Headboards available either Strutted 24" (61cm) Floor Standing 48" (122cm)













LUXURY DEEP HEADBOARDS

















www.fairwayfurniture.co.uk The colour and finishes shown in this leaflet are as accurate as the photography and printing process allow. CHARLOTTE

















T:01726 817333 **D**L25 3RP ST AUSTELL

mq08.4 - 08.01 nu2 mq08.3 - me00.9 te2 - noM

ADJUST-A-BED COLLECTION

SPECIAL ORDER

The adjustable bed collection offers superb versatility, thanks to its 5-part adjustable slat system and twin motor mechanism, which allows you to find your ideal position for a great night's sleep. All Adjust-A-Bed bases support a weight of up to 25 stone (per action), and the easy to use adjusting mechanism makes it the perfect choice for bad back sufferers.

FEATURES

- 6 bed sizes available
- Supports up to 25 stone per action
- · 30 fabric choices
- 4'0 & 4'6 models recommended for single occupancy as they have 1 mechanism
- Bases have 5 part adjustable slat system
- Twin motor mechansim & handset (5 yr Guarantee)
- Drawers available
 2'6 & 3'0 = 1 drawer
 4'0, 5'0, 6'0 = 2 or 4 drawers
- · Solid wood base
- Chrome glides

SIZES

Width Width 2'6 (76cm) 4'6 (137cm) 3'0 (91cm) 5'0 (152cm) 4'0 (122cm) 6'0 (182cm) Length (all sizes) 6'6 (200cm)

CHOOSE YOUR BESPOKE ADJUSTABLE BED

MATTRESSES

LINDEN - POCKET 1000

- · Medium/Firm Feel
- No Turn
- •9" deep mattress
- •1000 pocket springs
- Knitted & quilted fabric top panel
- Air lite comfort foam (zero gravity)
- Edge to edge support

DERWENT - POCKET 1000

- · Medium/firm feel
- No turn mattress
- •10" deep tufted mattress
- •1000 pocket springs
- Air lite comfort foam (zero gravity)
- Edge to edge support

ECLIPSE - POCKET 1500

- Medium/firm feel
- Turnable mattress
- Summer side ultra cool gel
- Winter side tencel Temperature control
- •10" deep mattress
- •1500 pocket springs
- Edge to edge support

PURE - POCKET 1500

- Medium/firm feel
- Turnable mattress
- -10" deep tufted mattress
- -1500 pocket springs
- Damask luxurious top panel
- Kashmir wool & cotton fillings

ADJUSTABLE BASE WITH HANDSET



DRAWER

Also available with 2 or 4 drawers



NON DRAWER



8" (20cm) SHALLOW LEGGED

Choice of Leg height 4"(10cm), 6"(15cm) or 8"(20cm)

ADJUSTABLE BEDFRAMES WITH HANDSET







MACIE LILLY CHARLOTTE